


## **Gravity**

Grade 3 Science Worksheet




Draw an arrow to show which way gravity is pulling on the person.


Draw an arrow to show which way the chair is pushing on the person. Why is the person not moving?





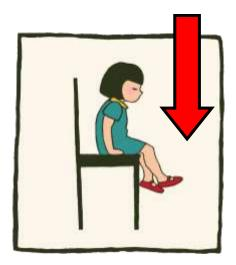
Why is the apple falling?







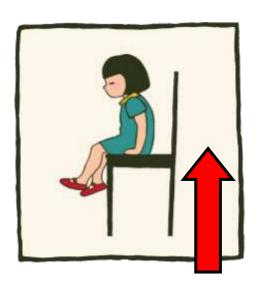
## **Answers**



Draw an arrow to show which way gravity is pulling on the person.

Draw an arrow to show which way the chair is pushing on the person. Why is the person not moving?

The person is not moving because the force of gravity pushing down is equal to the force of the chair pushing up.



## Why is the apple falling?

The apple falls because gravity pushes it down and there is no force holding it up.

